

QR Code User Experience

The User Experience

The user will scan the QR code with their phone

QR Code



and be taken to the Purchase Permit page for that lot. Alternately, the user can use the direct link associated with the QR code (if provided)


QR Code




Print this QR code and post it in the lot area.

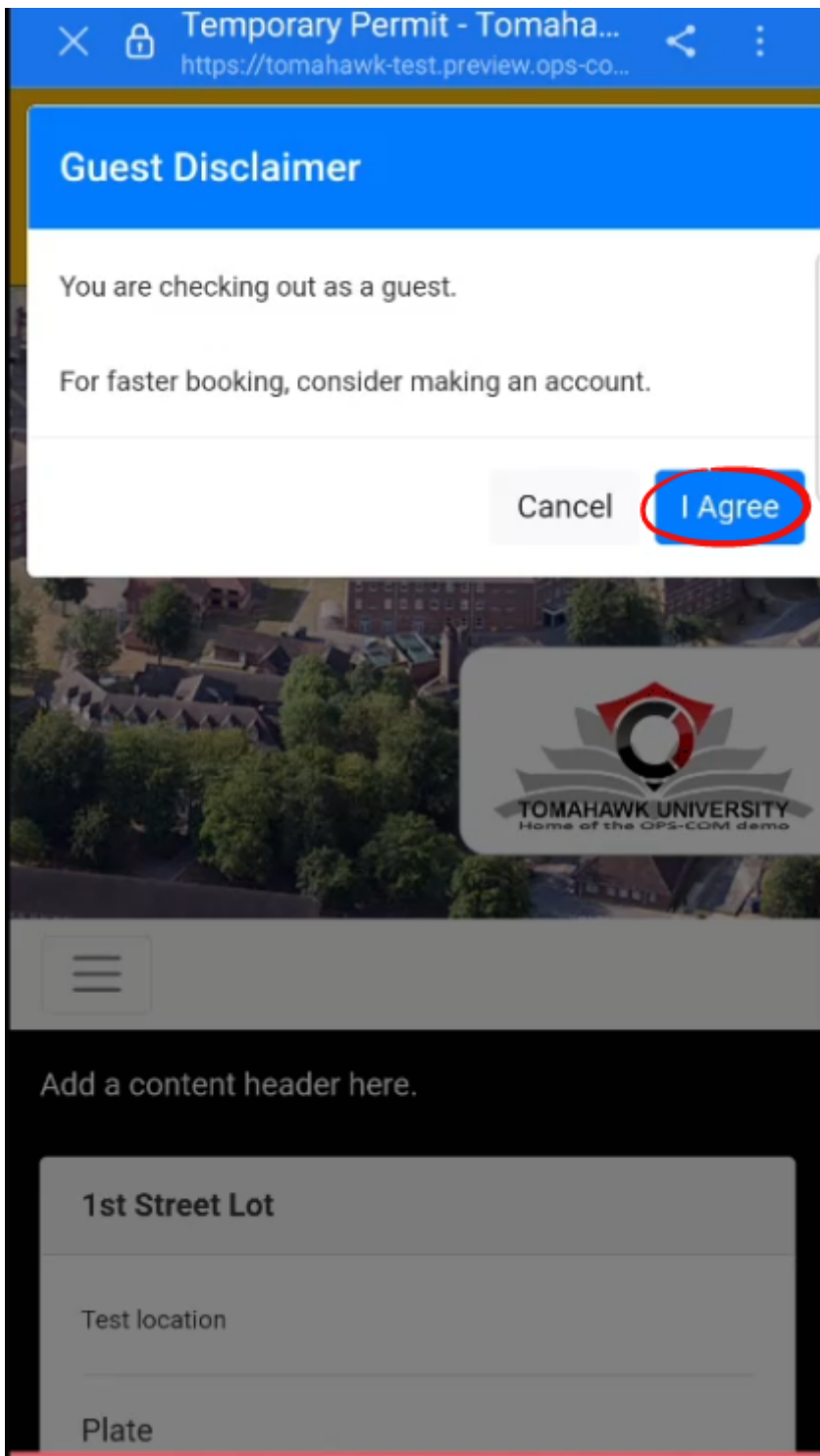
Link

<https://co-op.ops-com.com/permits/qrcode/reservation/2>

 Download QR Code

 Print QR code

Upon your first visit to the page, you will be prompted to accept the Guest Disclaimer.



Since the QR code is specific to the lot you wish to make a booking in, the lot will already be selected.

You must then enter your vehicle plate and the expected duration of your stay.

Temporary Permit - Tomaha...
https://tomahawk-test.preview.ops-co...

Add a content header here.

1st Street Lot

Test location

Plate

Hours

1

Select Payment Type

Select an Option

Make Payment

Once you have selected the plate and duration, you will need to select the payment method. In most cases, the list will only contain the payment provider you are supported by.

In this example, the payment method is EdgeExpress.

Note: the process from this point may vary slightly from one payment provider to another, but all follow a similar path.

Temporary Permit - Tomaha...
https://tomahawk-test.preview.ops-co...

Test location

Plate

Abc123 ✓

Hours

3 ✓

Select Payment Type

HP: EdgeExpress ▾

Email

Make Payment

Date	2022/09/08
Start Time	1:56 PM
End Time	4:56 PM
Subtotal	\$4.00
Taxes	\$0.52

At this point, you will be taken to the payment provider where you can enter your credit card information.

Total Amount (\$):

\$4.52

Transaction Type:

CREDITSALE

Card Information

Card Number:*

Expiry:*

CVV:*



Customer Information

First Name:

Last Name:

Address One:*

City:

Country:

State or Province:

Once the needed information has been entered, tap on **Make Payment** to proceed.

First Name:

Last Name:

Address One: *

City:

Country:

State or Province:

Postal Code: *

Once the payment has processed, you will be presented with an on-screen transaction record.

Your payment has been received and processed successfully.

APPROVED:::

===== TRANSACTION RECORD

=====

TYPE: Online Payment

ACCT: Visa \$4.52 CAD

CARD NUMBER: 411111XXXXXX1111

TRANS. REF : 733cdz72de1c94117a18

EXPIRY DATE:

DATE/TIME : 2022-09-08 13:57:21

BANK REF. #: 000000003901

AUTHOR. # : 840465

Submitted: 2022-09-08 01:56 pm

Amount: \$4.52

Processed: 2022-09-08 01:57 pm

The User Receipt

You will also be sent a receipt by email at this point.



Tomahawk University Parking Authority

Thank you, user_120, your payment details appear below.

Receipt

Total: \$3.39

Payment Method: Visa

Conf#: c8620z0790fe34f7f94c

Snapshot

Temp Permits	
	Start Date
	End Date
	Permit Number
	Amount
	\$3.39
	Permits - Total Owning
	\$3.39
	Subtotal
	\$3.00
	Taxes
	\$0.39
	Total Owning
	\$3.39

Need further assistance? - Call or email our parking office.

This footer will appear on all outgoing Payment Emails Thank you for the payment of your Parking Permit or Violation. By purchasing this permit you have agreed to the terms and conditions prior to moving on to the permit purchase section. Permit distribution: Permits are mailed out on the 15th of the month to your selected mailing address. If you wish to pick it up please contact parking@yourschool.com and quote your name and permit #. Any permits purchased after the 15th can only be picked up at the office. You may pick up your permit at the Parking Office between 9:00 am and 3:00 PM Monday to Friday. If you have any questions please contact The Parking Office 855-410-4141

Revision #2

Created 8 May 2024 07:50:43

Updated 25 June 2025 14:36:20