

# Lot Visibility Settings

## Introduction

Lot visibility has been changed to have three options:

- **Not Visible** - lot is not visible and not available to book permits from
- **Visible** - lot is visible and can be booked from
- **Hidden But Accessible** - lot is not visible, but can still be booked from if the user accesses it through a direct link, such as from scanning a QR code

In support of event parking, this can be used to make a lot intended for an event that can only be booked from by users who have been given the direct link to the lot. A direct link may be provided by email or from scanning the lot QR code.

This can be used in combination with lot passwords to make a lot that can only be booked from by users given a direct link and password to the lot.

---

## Lot Edit Page

- Lot visibility can be changed from this page.
- The checkbox for visibility has been turned into three radio buttons for each available option.

Back

Edit Lot:

Main Street Residents - \$30.00

General

Zone & Location

Standard Permits

Temporary Permits

Flex Permits

LPR Settings

Additional Settings

☐ This lot is archived



Visibility to User

☐ Not Visible

☒ Visible

☐ Hidden but Accessible

Lot Name

Main Street Residents

Lot Short Name

MSR

Lot Group



MSR

Lot Access

☐ Common Lot

☐ Bicycles

☐ Common Lot 1

☐ Motorcycles

☒ User Type

Company Staff

Contractor

Full Time Staff

Full Time Student

New User

Part Time Staff

Part Time Student

Physician

Public User

Resident 1

Resident 2

Visibility settings

Lot Password



Password

☐ Use Lot Password

## View all Lots Page






















- Like the lot edit page, the visibility checkbox has been changed into three radio buttons.
- This allows the user to change the visibility status of multiple lots at once.

# Lot Administration




☐ Show Archived

Add Lot

Lot visibility settings

Monthly Lot Name	User Types	Visibility	Price	Usage	Export
General Monthly Lot 1	User Types 7	  	730.00	0 of 175	Export
Green Staff Lot East	User Types 1	  	77.88	0 of 15	Export
The Bicycle Lot 1		  	5.00	0 of 21	Export
Semester Lot Name	User Types	Visibility	Price	Usage	Export
Company Staff LOT	User Types 16	  	100.00	9 of 9	Export
Main Street Residents	User Types 1	  	30.00	0 of 20	Export
Yearly Lot Name	User Types	Visibility	Price	Usage	Export
ADA Temp Lot	User Types 15	  	0.00	0 of 2012	Export
Blue Staff Lot	User Types 2	  	375.00	1 of 444	Export

## Legend

-  - lot is hidden.
-  - lot is visible.
-  - lot is hidden but accessible.

## Usage

- Lots that are hidden but accessible will no longer appear for users on the permits page or the real-time map.
- When looking at the permit booking page on the admin-side for a user, hidden lots will still be hidden when using the 'user's default lots' view, as this list represents what the user would see when booking a permit on the user side.
- Select the 'all lots' option in the menu to view hidden lots, including hidden but accessible lots.

Revision #13

Created 17 October 2024 15:47:03 by Nicole

Updated 5 May 2025 09:49:13 by Laurie McIntosh